

SOMMIER DOUBLE design Centro Ricerche Flou

1982

Extremely functional bed of elegant linear design. Available with box -spring base Comfort, storage base, fixed base h 25 cm. or h 16 cm. and with electrical movements. Completely removable cover in fabric, leather or Ecopelle.



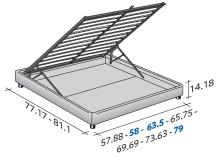




OUTER SIZES / BASES AND MATTRESS SUPPORTS

♦ FULL X-LONG, QUEEN, KING available only for the NORTH AMERICAN MARKET

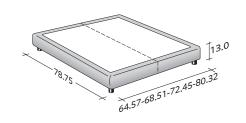
SIZE IN INCHES



♦ FULL X-LONG, QUEEN, KING

STORAGE BASE

◆ ADJUSTABLE SLATTED BASE * ORTHOPAEDIC SURFACE *

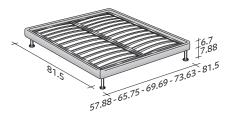


BOX-SPRING BASE COMFORT



♦ FULL X-LONG, QUEEN, KING

BASE H25
◆ ADJUSTABLE SLATTED BASE *
ORTHOPAEDIC SURFACE *
ELECTRICALLY POWERED ADJUSTABLE SLATS *



BASE H16 ADJUSTABLE SLATTED BASE ORTHOPAEDIC SURFACE ELECTRICALLY POWERED ADJUSTABLE SLATS