

ANGLE design Rodolfo Dordoni 2008 Double-size bed with impressive lines, available in the versions with simple headboard or with side panels.

Padded and quilted headboard with completely removable covers in fabric or leather.

Available with box-spring base Comfort, fixed base h 25 cm, storage base or base with electrical movements.

Two lamps Angle with a polished chrome-plated, golden or bronze tubular structure can be installed in the intersection recess betwe en the headboard and the panels of Angle bed with side panels.

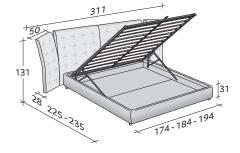




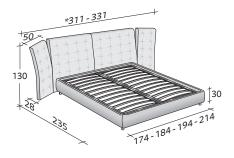


OUTER SIZES BASES AND MATTRESS SUPPORTS

SIZE IN CM.

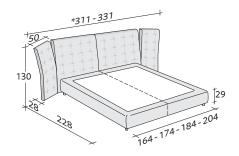


STORAGE BASE ADJUSTABLE SLATTED BASE ORTHOPAEDIC SURFACE



BASE H25

ADJUSTABLE SLATTED BASE ORTHOPAEDIC SURFACE ELECTRICALLY POWERED ADJUSTABLE SLATS



BOX-SPRING BASE COMFORT

* Headboard width:311 for mattresses 160/170/180331 for mattresses 200