

SOMMIER SINGLE

design Centro Ricerche Flou 1982 Extremely functional bed of elegant linear design.

Available with box-spring base Comfort, storage base, fixed base h 25 cm. or h 16 cm. and with electrical movements.

Completely removable cover in fabric, leather or Ecopelle.







OUTER SIZES/BASES AND MATTRESS SUPPORTS

♦ TWIN X-LONG available only for the NORTH AMERICAN MARKET

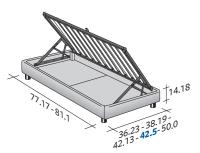
SIZE IN INCHES



◆ TWIN X-LONG

STORAGE BASE

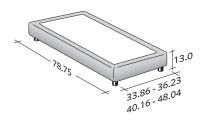
◆ ADJUSTABLE SLATTED BASE *
ORTHOPAEDIC SURFACE *



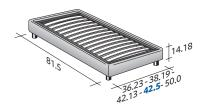
◆ TWIN X-LONG

STORAGE BASE SIDE OPENING

◆ ADJUSTABLE SLATTED BASE *
ORTHOPAEDIC SURFACE *



BOX-SPRING BASE COMFORT



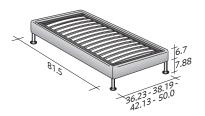
◆ TWIN X-LONG

BASE H25

◆ ADJUSTABLE SLATTED BASE *

ORTHOPAEDIC SURFACE *

ELECTRICALLY POWERED ADJUSTABLE SLATS *



BASE H16

ADJUSTABLE SLATTED BASE ORTHOPAEDIC SURFACE ELECTRICALLY POWERED ADJUSTABLE SLATS

* Available also with loose valance cover